

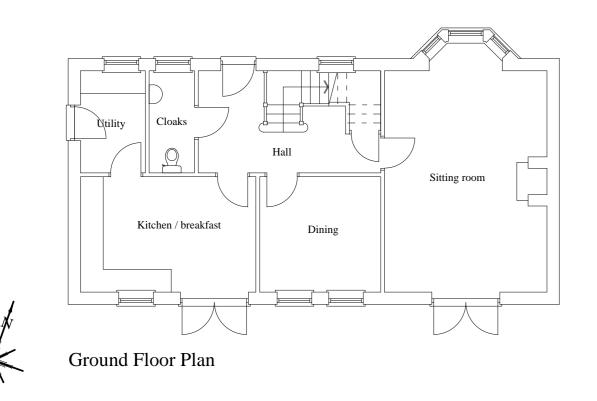
North West Elevation

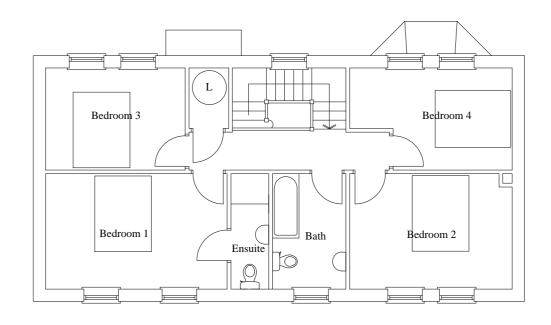


North East Elevation



South East Elevation





First Floor Plan

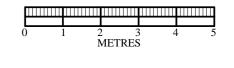


South West Elevation

REVISIONS

A. Revised to suit site layout

08.12.14 MA



This drawing should be printed at A2 size in order to be read at 1:100 as indicated Check scale bar to confirm printed scale before using any scale rule.

BRIMBLE, LEA & PARTNERS

Wessex House, High Street, Gillingham, Dorset SP8 4AG Telephone (01747) 823232 Facsimile (01747) 825363

PROJECT

Land at -49 - 51 Lock's Hill Frome Somerset BA11 1ND

DRAWING Plot 7 Proposed Plans & Elevations

SCALE	1:100@A2	DRAWING No.	REVISION
		07006 12	٨
DATE	Nov. 2014	07096 -13	A